World Tourism Organisation

Capacity Building Program, Asia
Workshop II

Manila, Philippines

4 - 6 July 2011

UNWTO Accommodation Survey Kit

Accommodation

- Probably the most important sector of the tourism industry in any country
- Measuring it provides a wealth of statistics
- · Both Inbound and Domestic tourism

Aims

- Geographical distribution of visitors (domestic and international)
- Use of accommodation by type, category, location and size
- Seasonal variation
- Supply vs. demand
- Duration of stay

So what are the Difficulties?

- Available...but often hard to capture
- Geographical spread
- Hotels, apartments, hostels, guest houses, etc
- Need stats in a consistent format
- Need consent and cooperation of owners



Key Issues

- Legislation providers must collect statistics
- Educate trust / share the findings
- Universe need not be all establishments
- · Ideally cover greatest possible number
- Sometimes confined to tourist areas
- Must cover the whole year

Key Issues

Remember...

Not all guests are tourists

And...

Some tourists will not stay in commercial accommodation

So...

Not all inbound or domestic tourism is reflected in the statistics...and tourists can also stay in more than one accommodation establishment

The Accommodation Kit



How Do We Get Started?

- Compile a directory of accommodation
- Educate the sector
- They complete and return a monthly form

Technology widely used in the sector

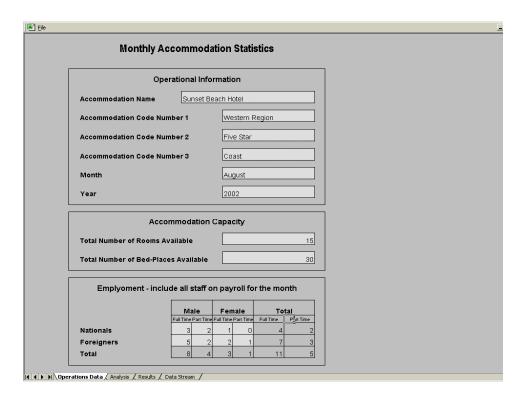
Why not do it electronically?

Facilitates data collection

Facilitates data compilation

What this means...

- · A programme that runs on Excel
- · Easy to use
- Simplifies data collection
- · Formats data ready for transmission
- Data ready to be processed by NTA



El File		_ B X
		_
Wages and Salaries - t	otal wages and salaries for the month	
Total	20,000.00	
	otal revenue for the month	
include accommodation, food and dri	inks and all other services provided by the establishment	
B	20,000,00	
Rooms Meals	30,000.00	
Bar Sales	6,000.00	
Other	2,000.00	
Total	1,500.00	
Total	39,500.00	
		<u>_</u>
Operations Data / Analysis / Results / D	ata Stream /	·

J ≅ <u>F</u> ile									_8×
	On the La	st Night o	of Las	t Mon	ith:				_
	Rooms	Occupie	d			5	1		
	Numbe	er of Gues	sts: D	omest	tic	3			
	Numbe	er of Gues	sts: F	oreiar	1	2	-		
					-		1		
							1		
Date/ Night of		of Guest	Nu	mber o	of Gue	ests			
I vigiti oi			_				1		
	Newly Occupied	Vacated Today	Dom	nestic	For	eign			
	Today	,							
			Arrive	Depart	Arrive	Depart			
1	3	0	5	0	0	0	-		
2	0	1	0	d of the letter	0	0	1		
3	1	0		0.0000000	2	0	1		
4	0	0	0		0	0			
5	1	0	0	0	3	0			
6	1	0	1		0				
7	0	0	0		0	0			
8	0	0	0		0				
9	0	1	0	000000000000000000000000000000000000000	0				
10	0	3			0				
11	0	0	88118811		0	10011100111	1		
12	0				10000000				
13	0				0		1		
14	0	8668866886688668	88118811		0	100000000000000000000000000000000000000			
15	0		10001100011	0.0100001000	0	100011000111	1		
16 17	0	0			0	0			
17		s Data Ana				ta Strea		(t	▼

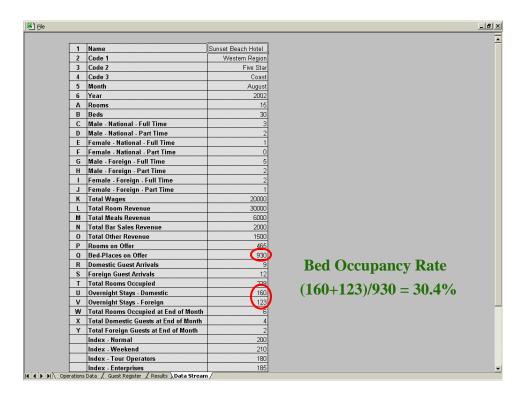
Elle							_ B X
le ine						_	_
1	3	0	5	0	0	0	_
2	0	1	0	000000000000000000000000000000000000000	0	0	
3	1	0	0		2	0	
4	0	0	0	000000000000000000000000000000000000000	0	0	
5	1	0	0	000000000000000000000000000000000000000	3	0	
6	1	0	1	0	0	0	
7	0	0	ó		0	0	
8	0	0	0	000000000000000000000000000000000000000	0	0	
9	0	1	0	10110001100 110	0	2	
10	0	3	0	8888888888	0	3	
11	0	0	0	000000000000000000000000000000000000000	0	ō	
12	0	0	ō		0	0	
13	0	0	o		0	0	
14	0	0	0		0	0	
15	0	0	ō	1010000000	0	0	
16	0	0	100010000000	888888888	0	0	
17	0	0	0		0	0	
18	0	1	0	1	0	0	
19	0	0	0	0	0	0	
20	4	0	2	0	5	0	
21	0	0	0	0	0	0	
22	0	0	0	0	0	0	
23	0	0	0	0	0	0	
24	0	0	0	0	0	0	
25	0	0	0	0	0	0	
26	0	2	0	0	0	5	
27	1		0	0	2	0	
28	0	2	0		0	0	
29	0	1	0	0	0	2	
30	1	0	1	0	0	0	
31	0	0	0	0	0	0	
Total	12	11	9	8	12	12	
	Operations	Data Ana	alysis /	Results	/ Data	Stream	

Monthly Accommodati Sunset Beach H August 2002	-	
Accommodation Ratios		
Room Occupancy Rate	49.2 %	
Bed Occupancy Rate	30.4 %	
Bed/Room Occupancy Ratio	1.2	
Average Length of Stay		
Domestic Guests	17.8 nights	
Foreign Guests	10.3 nights	
All Guests	13.5 nights	
Rooms and Beds		
Total Room Nights	229	
Domestic Guest Nights Foreign Guest Nights	160 123	
Total Guest Nights	283	

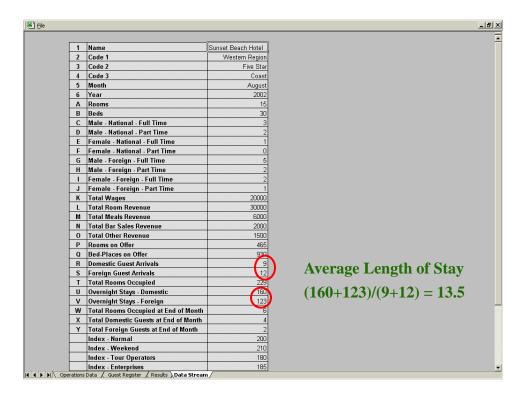
Rooms and Beds		
Total Room Nights	229	
Domestic Guest Nights Foreign Guest Nights	160 123	
Total Guest Nights	283	
Domestic Guest Arrivals Foreign Guest Arrivals	9 12	
Total Guest Arrivals	21	
Economic Indicators		
Average Room Rate	131	
Average Total Spend (per room night) Average Total Spend (per guest night)	172 140	
Employees per Room	0.90	
Average Wage per Employee Average Revenue per Employee	1,481 2,926	
On the Last Night of this Month		
Number of Rooms Occupied	6	
Number of Guests: Domestic Number of Guests: Foreign	4 2	

1	Name	Sunset Beach Hotel	
2	Code 1	Western Region	
3	Code 2	Five Star	
4	Code 3	Coast	
5	Month	August	
6	Year	2002	
Α	Rooms	15	
В	Beds	30	
С	Male - National - Full Time	3	
D	Male - National - Part Time	2	
E	Female - National - Full Time	1	
F	Female - National - Part Time	0	
G	Male - Foreign - Full Time	5	
Н	Male - Foreign - Part Time	2	
ı	Female - Foreign - Full Time	2	
	Female - Foreign - Part Time	1	
К	Total Wages	20000	
L	Total Room Revenue	30000	
M	Total Meals Revenue	6000	
N	Total Bar Sales Revenue	2000	
0	Total Other Revenue	1500	
Р	Rooms on Offer	465	
Q	Bed-Places on Offer	930	
R	Domestic Guest Arrivals	9	
S	Foreign Guest Arrivals	12	
	Total Rooms Occupied	229	
U	Overnight Stays - Domestic	160	
٧	Overnight Stays - Foreign	123	
W	Total Rooms Occupied at End of Month	6	
X	Total Domestic Guests at End of Month	4	
Y	Total Foreign Guests at End of Month	2	
	Index - Normal	200	
	Index - Weekend	210	
	Index - Tour Operators	180	
	Index - Enterprises	185	

1	Name	Sunset Beach Hotel	
2	Code 1	Western Region	
3	Code 2	Five Star	
4	Code 3	Coast	
5	Month	August	
6	Year	2002	
Α	Rooms	15	
В	Beds	30	
С	Male - National - Full Time	3	
D	Male - National - Part Time	2	
Е	Female - National - Full Time	1	
F	Female - National - Part Time	0	
G	Male - Foreign - Full Time	5	
Н	Male - Foreign - Part Time	2	
ı	Female - Foreign - Full Time	2	
J	Female - Foreign - Part Time	1	
K	Total Wages	20000	
L	Total Room Revenue	30000	
M	Total Meals Revenue	6000	
N	Total Bar Sales Revenue	2000	
0	Total Other Revenue	1500	
Р	Rooms on Offer	465	
Q	Bed-Places on Offer	930	Room Occupancy Rate
R	Domestic Guest Arrivals	9	Room Occupancy Rate
S	Foreign Guest Arrivals	_12	220/465 40.20/
T	Total Rooms Occupied	229	229/465 = 49.2%
U	Overnight Stays - Domestic	160	
٧	Overnight Stays - Foreign	123	
W		6	
X	Total Domestic Guests at End of Month	4	
Υ	Total Foreign Guests at End of Month	2	
	Index - Normal	200	
	Index - Weekend	210	
	Index - Tour Operators	180	
	Index - Enterprises	185	



1	Name	Sunset Beach Hotel	
2	Code 1	Western Region	
3	Code 2	Five Star	
4	Code 3	Coast	
5	Month	August	
6	Year	2002	
Α	Rooms	15	
В	Beds	30	
С	Male - National - Full Time	3	
D	Male - National - Part Time	2	
E	Female - National - Full Time	1	
F	Female - National - Part Time	0	
G	Male - Foreign - Full Time	5	
Н	Male - Foreign - Part Time	2	
- 1	Female - Foreign - Full Time	2	
J	Female - Foreign - Part Time	1	
К	Total Wages	20000	
L	Total Room Revenue	30000	
M	Total Meals Revenue	6000	
N	Total Bar Sales Revenue	2000	
0	Total Other Revenue	1500	
P	Rooms on Offer	465	
Q	Bed-Places on Offer	930	
R	Domestic Guest Arrivals	9	
S	Foreign Guest Arrivals	12	Bed/Room Occupancy Ratio
Т		229	Ded/Room Occupancy Kan
U	Overnight Stays - Domestic	160	(1.60, 100) (000, 1.0
V		123	(160+123)/229 = 1.2
W	Total Rooms Occupied at End of Month	6	,
Х	Total Domestic Guests at End of Month	4	
Y	Total Foreign Guests at End of Month	2	
	Index - Normal	200	
	Index - Weekend	210	
	Index - Tour Operators	180	
	Index - Enterprises	185	



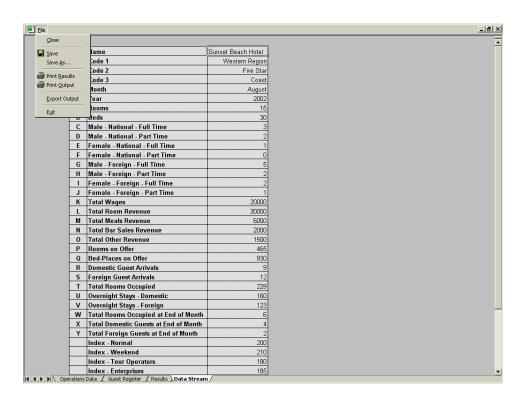
_			
1	Name	Sunset Beach Hotel	
2	Code 1	Western Region	
	Code 2	Five Star	
4	Code 3	Coast	
5	Month	August	
6	Year	2002	
Α	Rooms	15	
В	Beds	30	
	Male - National - Full Time	3	
D	Male - National - Part Time	2	
E	Female - National - Full Time	1	
F	Female - National - Part Time	0	
G	Male - Foreign - Full Time	5	
Н	Male - Foreign - Part Time	2	
ı	Female - Foreign - Full Time	2	
J	Female - Foreign - Part Time	1	
K	Total Wages	20000	
L	Total Room Revenue	(30000	
M	Total Meals Revenue	boot	
N	Total Bar Sales Revenue	2000	
0	Total Other Revenue	1500	
Р	Rooms on Offer	465	
Q	Bed-Places on Offer	930	
R	Domestic Guest Arrivals	9	Avorage Doom Date
	Foreign Guest Arrivals		Average Room Rate
	Total Rooms Occupied	229	(00.000) (000
	Overnight Stays - Domestic	188	(30,000)/229 = 131
	Overnight Stays - Foreign	123	(3 3) 3 3 7 = 2 2 2
	Total Rooms Occupied at End of Month	6	
	Total Domestic Guests at End of Month	4	
Y	Total Foreign Guests at End of Month	2	
	Index - Normal	200	
	Index - Weekend	210	
	Index - Tour Operators	180	
	Index - Enterprises Data / Guest Register / Results \ Data Stream	185	



1	Name	Sunset Beach Hotel	
2	Code 1	Western Region	
3	Code 2	Five Star	
4	Code 3	Coast	
5	Month	August	
6	Year	2002	
Α	Rooms	15	
В	Beds		
С	Male - National - Full Time	3	
D	Male - National - Part Time	2	
E	Female - National - Full Time	1	
F	Female - National - Part Time	0	Employees/Room
G	Male - Foreign - Full Time	5	Employees/Room
Н	Male - Foreign - Part Time	2	(44 (5/0))/45 0.0
ı	Female - Foreign - Full Time	2	(11+(5/2))/15=0.9
J	Female - Foreign - Part Time		·
K	Total Wages	20000	
L	Total Room Revenue	30000	
M	Total Meals Revenue	6000	
N	Total Bar Sales Revenue	2000	
0	Total Other Revenue	1500	
Р	Rooms on Offer	465	
Q	Bed-Places on Offer	930	
R	Domestic Guest Arrivals	9	
S	Foreign Guest Arrivals	12	
Т	Total Rooms Occupied	229	
U	Overnight Stays - Domestic	160	
٧	Overnight Stays - Foreign	123	
W	Total Rooms Occupied at End of Month	6	
X	Total Domestic Guests at End of Month	4	
Y	Total Foreign Guests at End of Month	2	
	Index - Normal	200	
	Index - Weekend	210	
	Index - Tour Operators	180	
	Index - Enterprises	185	

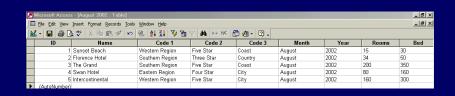


1 Name	Sunset Beach Hotel	
2 Code 1	Western Region	
3 Code 2	Five Star	
4 Code 3	Coast	
5 Month	August	
6 Year	2002	
A Rooms	15	
B Beds	30	
C Male - National - Full Time	3	
D Male - National - Part Time	2	
E Female - National - Full Time	1	
F Female - National - Part Time	0	
G Male - Foreign - Full Time	5	
H Male - Foreign - Part Time	2	75 /75 1
I Female - Foreign - Full Time	2	Revenue/Employee
J Female - Foreign - Part Time		
K Total Wages	20008	39,500/(11+(5/2)) = 2,926
L Total Room Revenue	30000	= = = = = = = = = = = = = = = = = = =
M Total Meals Revenue	6000	
N Total Bar Sales Revenue	2000	
O Total Other Revenue	1500	
P Rooms on Offer	405	
Q Bed-Places on Offer	930	
R Domestic Guest Arrivals	9	
S Foreign Guest Arrivals	12	
T Total Rooms Occupied	229	
U Overnight Stays - Domestic	160	
V Overnight Stays - Foreign	123	
W Total Rooms Occupied at End of Month	6	
X Total Domestic Guests at End of Month	4	
Y Total Foreign Guests at End of Month	2	
Index - Normal	200	
Index - Weekend	210	
Index - Tour Operators	180	
Index - Enterprises	185	



Compiling Statistics

- Monthly, quarterly and annually
- · Regionally and nationally



Reporting

Seasonality: grouping by month...

Month.	Room	Bed	Bed/Room	Average I	Achieved		
	Occupancy Rate (%)	Occupancy Rate (%)	Occupancy Ratio	Domestic	Foreign	AII	Room Rate (US\$)
January	42	39	1.4	2.0	3.1	2.6	290
February	43	40	1.5	2.5	2.8	2.7	301
March	46	43	1.2	2.2	2.2	2.2	320
April	52	50	1.4	3.0	3.1	3.0	325

Reporting

Grouping by region...

Province	Room	Bed	Bed/Room	Average Length of Stay (nights)			Achieved
	Occupancy Rate (%)	Occupancy Rate (%)	Occupancy Ratio	Domestic	Foreign	AII	Room Rate (US\$)
Highlands	46	42	1.5	1.9	3.0	2.5	310
Central	49	44	1.4	2.0	3.9	3.0	312
Western	43	45	1.5	2.5	4.3	3.1	315
Southern	50	48	1.3	2.5	4.2	3.3	310

Reporting

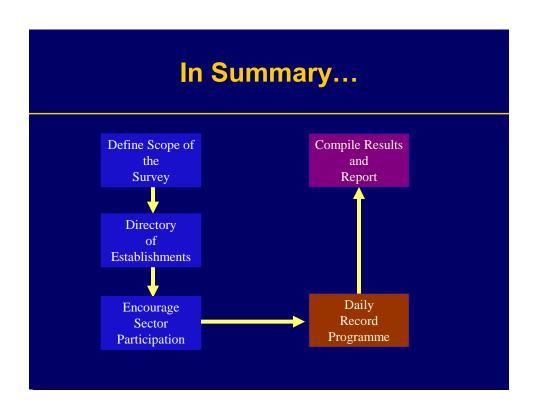
Grouping by grade...

Grade	Room	Bed	Bed/Room	Average L	Achieved		
	Occupancy Rate (%)	Occupancy Rate (%)	Occupancy Ratio	Domestic	Foreign	AII	Room. Rade (US\$)
5 Star	55	50	1.3	1.8	3.5	2.8	523
4 Star	42	40	1.6	2.5	3.1	3.0	312
3 Star	25	20	1.4	1.5	3.9	2.8	215
2 Star	31	24	1.3	2.6	4.2	3.2	150

Reporting

Grouping by size...

Rooms	Room	Bed	Bed/Room	Average L	Achieved		
	Occupancy Rate (%)	Occupancy Rate (%)	Occupancy Ratio	Domestic	Foreign	AII	Room Rate (US\$)
400+	40	36	1.8	2.0	3.2	2.4	510
300-399	51	48	1.3	2.1	3.5	2.9	480
200-299	41	39	1.4	2.4	3.1	2.6	398
150-199	35	31	1.2	1.9	4.0	3.3	315



Availability of Kit

- Available from UNWTO Regional Representatives
- Interested NTAs will enter formal agreement with UNWTO
- · UNWTO will provide a CD with the program and manual
- This is free of charge
- NTAs will be responsible for distributing within their country (eg. to NSO, accommodation establishments)

World Tourism Organisation

Capacity Building Program, Asia
Workshop II

Manila, Philippines

4 - 6 July 2011

UNWTO Accommodation Survey Kit